# FOND DU LAC COUNTY AGRICULTURE-2012

Farms and Owners: (source: 2007 Census of Agriculture)

Total number of farms: 1643

Total number of farms, >\$100,000 cash sales: 503

Average farm size: 204 acres Median farm size: 100 acres

Average age of principle farm operator: 56.1 years
Operators with farming as principle occupation: 848

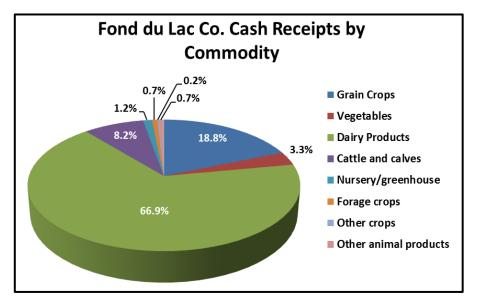


## Market Value of Agricultural Products Sold: (source: 2007 Census of Agriculture)

Total value of agricultural products sold: \$290.4 million 5<sup>th</sup>

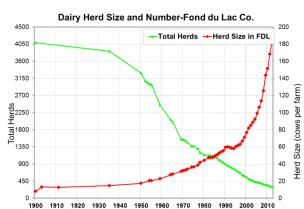
Value of crops including nursery and greenhouse: \$69.7 million 10<sup>th</sup>

Value of milk and other dairy products: \$192.3 million 4<sup>th</sup>



## **Dairy Production:** (source: Wisconsin Agricultural Statistics Service)

	<u>Year</u>	Value	State Rank
Total number of dairy herds:	2012	298	10 <sup>th</sup>
Total number of dairy cows:	2011	54,000	3 <sup>rd</sup>
Dairy cows per square mile:	2012	71	
Average milk herd size (# cows):	2011	168	
Percent Grade A herds:	2011	99	
Average production per cow:	2011	22,500	12 <sup>th</sup>
Total pounds of milk shipped:	2011	<b>1.215</b> billio	on 4 <sup>th</sup>



### Prepared by:

Mike Rankin, Crops and Soils Agent, 920-929-3171, <a href="michael.rankin@uwex.edu">michael.rankin@uwex.edu</a>
Tina Kohlman, Dairy and Livestock Agent, 920-929-3171, <a href="michael.rankin@uwex.edu">tina.kohlman@uwex.edu</a>



Your county

http://fonddulac.uwex.edu

#### **Livestock Production:** (source: 2007 Census of Agriculture)

	<u>Year</u>	Number	State Rank
Beef cows:	2007	2,034	42 <sup>nd</sup>
Hogs:	2007	11,331	<b>10</b> <sup>th</sup>
Sheep/lambs:	2007	1,625	<b>21</b> <sup>st</sup>
Layers	2007	4419	24 <sup>th</sup>
Broilers:	2007	1325	<b>41</b> <sup>st</sup>



### **Crop Production:** (source: Wisconsin Agricultural Statistics Service)

**Total cropland acres: 279,922** (2007 Census of Agriculture)

Total harvested cropland acres: 253,054 (2007 Census of Agriculture)

Total acres in Conservation Reserve Program (CRP): 10,003 (Oct. 2011)

Total harvested organic acres: 2579 (2007 Census of Agriculture)

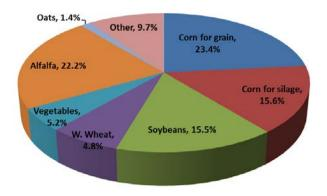
Average price paid for agricultural land (remaining in crop production): \$4846 (2011)

Average county cash rent value: \$118 per acre (2012)

#### **Production of major crops:**

	Harvested			Production
	Year	Acres	Yield/Acre	State Rank
Corn for grain:	2011	67,500	<b>177</b> bu	13 <sup>th</sup>
Corn for silage:	2011	45,100	<b>22</b> tons	1 <sup>st</sup>
Soybeans:	2011	44,600	<b>50</b> bu	10 <sup>th</sup>
Winter wheat:	2011	20,100	<b>75</b> bu	1 <sup>st</sup>
Alfalfa:	2008	64,600	<b>3.90</b> tons	7 <sup>th</sup>
Sweet corn:	2007	8300	<b>6.5</b> tons	3 <sup>rd</sup>
Green peas:	2007	6100	<b>2.1</b> tons	2 <sup>nd</sup>

#### Relative percentage of cropland base used for various crops:





Fond du Lac County is a well-diversified, leading agricultural county in Wisconsin and ranks as the nation's 26th largest dairy county. Crops are primarily used to feed the county's 54,000 dairy cows. Soil types range from clays to loams and the limestone based, well-drained soils located throughout much of the county are ideal for growing high yields of alfalfa. The area averages about 32 inches of precipitation per year. The agricultural infrastructure in Fond du Lac County is solid. There are competitive markets for every major livestock and crop commodity. Additionally, there are numerous dealers for seeds, feeds, equipment, fertilizers, and most agricultural services (nutritionists, A.I. technicians, crop consultants, farm credit officers, etc.). The local newspapers and radio stations place a priority on agricultural news.